


# APHM1608VRBXF/A-5MAV

1.6 x 0.8mm SMD CHIP LED LAMP



# DESCRIPTIONS

- The source color devices are made with InGaN Light Emitting Diode
- · Electrostatic discharge and power surge could damage the LEDs
- · It is recommended to use a wrist band or anti-electrostatic glove when handling the LEDs
- · All devices, equipments and machineries must be electrically grounded

## **FEATURES**

- 1.6mmx0.8mm SMD LED, 0.45mm max. thickness
- Low power consumption
- Wide viewing angle
- · Ideal for backlight and indicator
- Package: 2000 pcs / reel
- Moisture sensitivity level: 3
- RoHS compliant

### **APPLICATIONS**

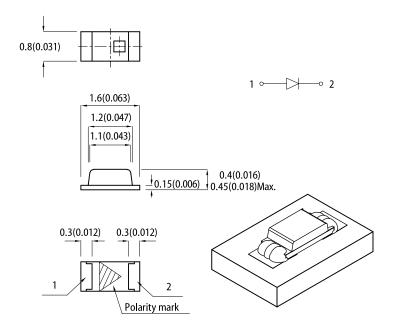
- Backlight
- · Status indicator
- · Home and smart appliances
- · Wearable and portable devices
- · Healthcare applications

### **ATTENTION**

Observe precautions for handling electrostatic discharge sensitive devices

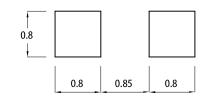


## PACKAGE DIMENSIONS



#### **RECOMMENDED SOLDERING PATTERN**

(units : mm; tolerance :  $\pm 0.1$ )



Notes:

1. All dimensions are in millimeters (inches).

Tolerance is ±0.1(0.004") unless otherwise noted.
The specifications, characteristics and technical data described in the datasheet are subject to

change without prior notice.4. The device has a single mounting surface. The device must be mounted according to the specifications.

## **SELECTION GUIDE**

Part Number	Emitting Color (Material)	Lens Type	lv (mcd) @ 5mA <sup>[2]</sup>			Viewing Angle <sup>[1]</sup>
			Code.	Min.	Max.	201/2
	HM1608VRBXF/A-5MAV Blue (InGaN) Yellow Fluorescent	V	80	120	- 160°	
		renow ridorescent	W	120	180	100

Notes

1. 01/2 is the angle from optical centerline where the luminous intensity is 1/2 of the optical peak value.
2. Luminous intensity / luminous flux: +/-15%.
3. Luminous intensity value is traceable to CIE127-2007 standards.

### ELECTRICAL / OPTICAL CHARACTERISTICS at T<sub>A</sub>=25°C

Parameter	Quarte et	Envitting Only		11			
Parameter	Symbol	Emitting Color	Min.	Тур.	Max.	Unit	
Chromaticity Coordinates x $I_F = 5mA$	x <sup>[1]</sup>	Blue	-	0.20	-	-	
Chromaticity Coordinates y I <sub>F</sub> = 5mA	y <sup>[1]</sup>	Blue	-	0.15	-	-	
Capacitance	С	Blue	-	100	-	pF	
		Blue	2.5	-	2.6	V	
			2.6	-	2.7		
	V <sub>F</sub> <sup>[2]</sup>		2.7	-	2.8		
Forward Voltage $I_F = 5mA$			2.8	-	2.9		
			2.9	-	3.0		
			3.0	-	3.1		
Reverse Current ( $V_R = 5V$ )	I <sub>R</sub>	Blue	-	-	50	uA	
Temperature Coefficient of x $I_F$ = 5mA, -10°C $\leq T \leq 85^{\circ}C$	TC <sub>x</sub>	Blue	-	-0.15	-	10 <sup>-3</sup> /°(	
Temperature Coefficient of y $I_F$ = 5mA, -10°C $\leq$ T $\leq$ 85°C	TCy	Blue	-	-0.18	-	10 <sup>-3</sup> /°(	
Temperature Coefficient of $V_F$ I <sub>F</sub> = 5mA, -10°C $\leq$ T $\leq$ 85°C	TCv	Blue	-	-3	-	mV/°0	

Notes

1. Measurement tolerance of the chromaticity coordinates is  $\pm 0.01$ .

Forward voltage: ±0.1V.
Excess driving current and / or operating temperature higher than recommended conditions may result in severe light degradation or premature failure.

# ABSOLUTE MAXIMUM RATINGS at $T_A=25^{\circ}C$

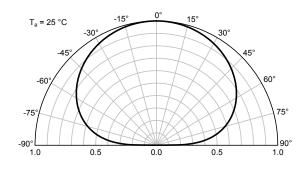
Parameter	Symbol	Value	Unit
Power Dissipation	P <sub>D</sub>	120	mW
Reverse Voltage	V <sub>R</sub>	5	V
Junction Temperature	Tj	115	°C
Operating Temperature	T <sub>op</sub>	-40 to +85	°C
Storage Temperature	T <sub>stg</sub>	-40 to +85	°C
DC Forward Current	I <sub>F</sub>	30	mA
Peak Forward Current	I <sub>FM</sub> <sup>[1]</sup>	100	mA
Electrostatic Discharge Threshold (HBM)	-	250	V
Thermal Resistance (Junction / Ambient)	R <sub>th JA</sub> <sup>[2]</sup>	430	°C/W
Thermal Resistance (Junction / Solder point)	R <sub>th JS</sub> <sup>[2]</sup>	300	°C/W

Notes: 1. /1/10 Duty Cycle, 0.1ms Pulse Width. 2. R<sub>in, Ja</sub>, R<sub>in, JS</sub> Results from mounting on PC board FR4 (pad size ≥ 16 mm<sup>2</sup> per pad). 3. Relative humidity levels maintained between 40% and 60% in production area are recommended to avoid the build-up of static electricity – Ref JEDEC/JESD625-A and JEDEC/J-STD-033.

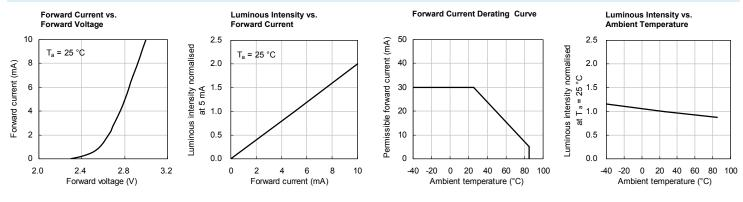
# Kingbright

## **TECHNICAL DATA**

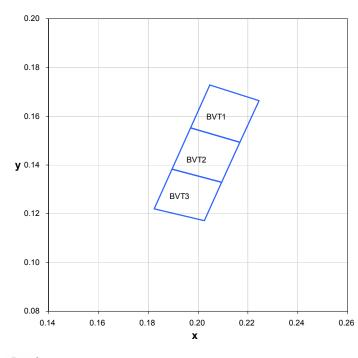
#### SPATIAL DISTRIBUTION



#### BLUE



#### **CIE CHROMATICITY DIAGRAM**



	X	У
	0.2047	0.1728
	0.1970	0.1552
BVT1	0.2168	0.1493
	0.2244	0.1663
	0.1970	0.1552
	0.1895	0.1383
BVT2	0.2095	0.1330
	0.2168	0.1493
	0.1895	0.1383
BVT3	0.1824	0.1221
	0.2025	0.1172
	0.2095	0.1330

Notes:

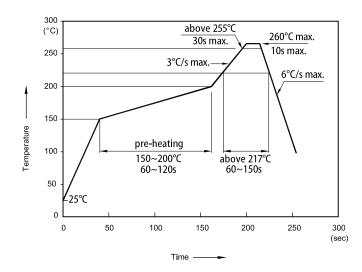
Shipment may contain more than one chromaticity regions. Orders for single chromaticity region are generally not accepted. Measurement tolerance of the chromaticity coordinates is ±0.01.

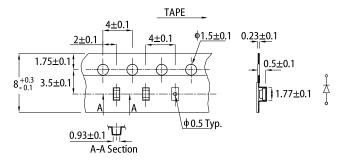
# **Kingbright**

# APHM1608VRBXF/A-5MAV

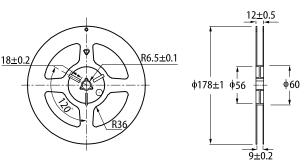
#### **REFLOW SOLDERING PROFILE for LEAD-FREE SMD PROCESS**

#### TAPE SPECIFICATIONS (units : mm)





**REEL DIMENSION** (units : mm)

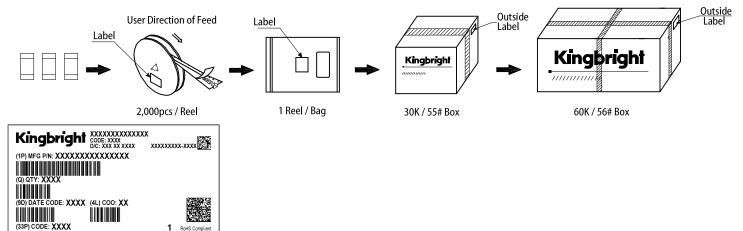


#### Notes

Don't cause stress to the LEDs while it is exposed to high temperature
The maximum number of reflow soldering passes is 2 times.

Reflow soldering is recommended. Other soldering methods are not recommended as they might cause damage to the product.

#### **PACKING & LABEL SPECIFICATIONS**



#### **PRECAUTIONARY NOTES**

EABILITY: XXXXXXXXXXXXXXXX 

- The information included in this document reflects representative usage scenarios and is intended for technical reference only. The part number, type, and specifications mentioned in this document are subject to future change and improvement without notice. Before production usage customer should refer to the latest datasheet for the updated specifications. 2
- 3. When using the products referenced in this document, please make sure the product is being operated within the environmental and electrical limits specified in the datasheet. If customer usage exceeds the specified limits. Kingbright will not be responsible for any subsequent issues. The information in this document applies to typical usage in consumer electronics applications. If customer's application has special reliability requirements or have life-threatening
- 4 The contents and information of this document may not be reproduced or re-transmitted without permission by Kingbright. All design applications should refer to Kingbright application notes available at <u>http://www.KingbrightUSA.com/Application</u> 5
- 6